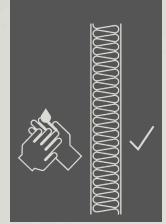
TRIMOTERM



ARCHITECTURAL DETAILS FOOGIENE - food & hygiene INTERNAL WALL SYSTEM TRIMOTERM FTV



DETAIL: **TE-V-00.70**

VERTICAL INSTALLATION

TRIMOTERM FTV

FUNCTION

- FIRE fire-resistant system
- FOOGIENE food & hygiene system
- O BASE backing-wall system

APPLICATION

Internal Wall

O Flat Roof

- O External Facade
- + External Soffit + Internal Ceiling
- O Pitched Roof

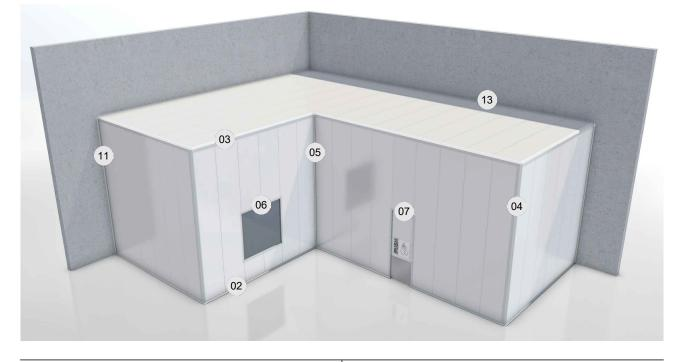
CAD download centre

0

0

BIM download centre

TE-V-02	BASE
TE-V-03	PARAPET
TE-V-04	EXTERNAL CORNER
TE-V-05	INTERNAL CORNER
TE-V-06	WINDOW
TE-V-07	DOOR
TE-V-11	OTHER SYSTEM CONNECTION
TE-V-13	CEILING



SCHEME

DETAIL: TE-V-02.70

VERTICAL INSTALLATION

TRIMOTERM FTV

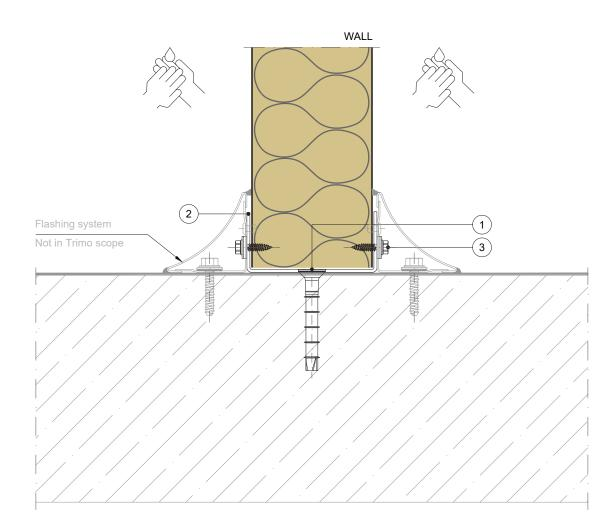
- FUNCTION
- FIRE fire-resistant system
- FOOGIENE food & hygiene system
- BASE backing-wall system

APPLICATION

O Flat Roof

- O External FacadeInternal Wall
- + External Soffit+ Internal Ceiling
- O Pitched Roof

VERTICAL CUT



POS.	ELEMENTS	SCALE: M 1:2.5
1	Metal fixing anchor (depending on material)	
2	Support profile	
3	Fixing screw short	

BASE

Trimo Group holds full copyrights on the information and details provided on this media, therefore any unauthorized reproduction and distribution is strictly prohibited.

Â

DETAIL: **TE-V-03.70**

VERTICAL INSTALLATION

TRIMOTERM FTV

- FUNCTION
- FIRE fire-resistant system
- FOOGIENE food & hygiene system
- BASE backing-wall system

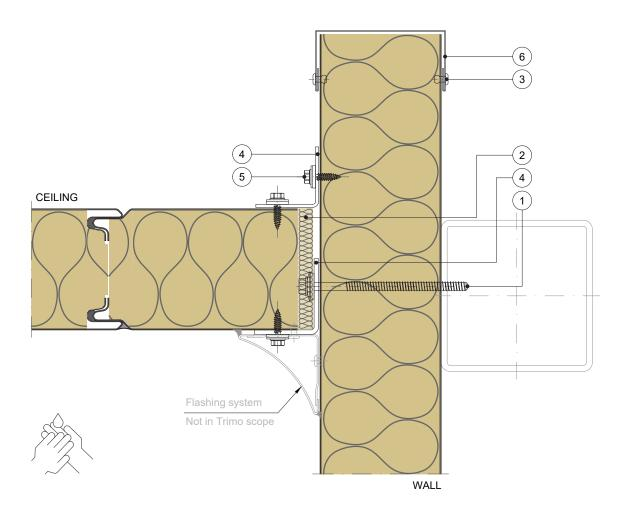
APPLICATION

O External FacadeInternal Wall

O Flat Roof

- + External Soffit + Internal Ceiling
- O Pitched Roof

VERTICAL CUT



POS.	ELEMENTS	SCALE: M 1:2.5
1	Fixing screw (long)	
2	Thermal insulation	
3	Blind rivet	
4	Support profile	
5	Fixing screw short	
6	Flashing	

DETAIL: TE-V-03.71

VERTICAL INSTALLATION

TRIMOTERM FTV

FUNCTION

- FIRE fire-resistant system
- FOOGIENE food & hygiene system
- BASE backing-wall system

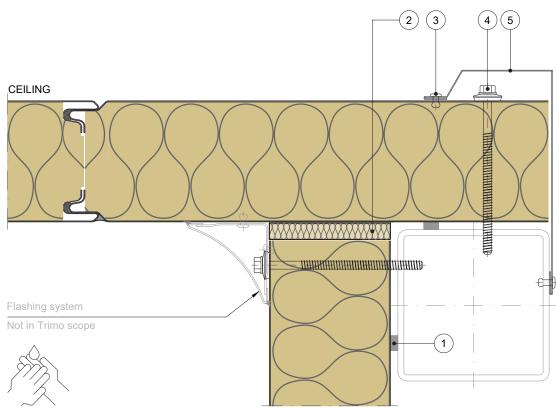
APPLICATION

O External FacadeInternal Wall

O Flat Roof

- + External Soffit
 + Internal Ceiling
- O Pitched Roof

VERTICAL CUT



WALL

POS.	ELEMENTS	SCALE: M 1:2.5
1	Sealing tape	
2	Thermal insulation	
3	Blind rivet	
4	Fixing screw	

DETAIL: **TE-V-03.72**

VERTICAL INSTALLATION

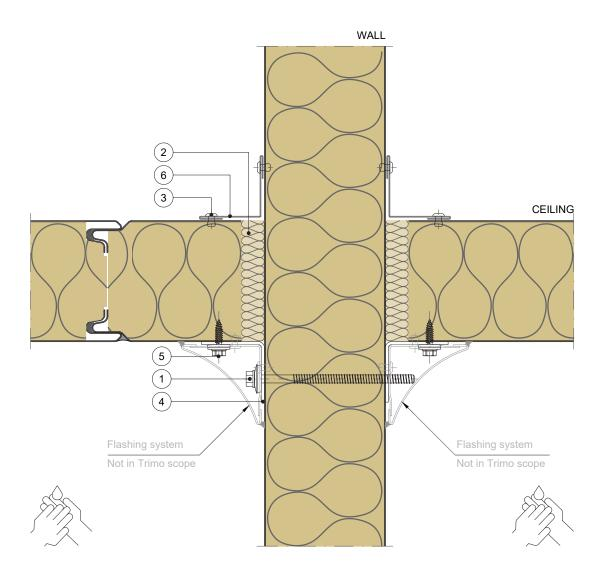
TRIMOTERM FTV

- FUNCTION
- FIRE fire-resistant system
- FOOGIENE food & hygiene system
- BASE backing-wall system
- APPLICATION
- O External FacadeInternal Wall

O Flat Roof

- + External Soffit
 + Internal Ceiling
- O Pitched Roof

VERTICAL CUT



POS.	ELEMENTS	SCALE: M 1:2.5
1	Fixing screw (long)	
2	Thermal insulation	
3	Blind rivet	
4	Support profile	
5	Fixing screw short	
6	Flashing	

DETAIL: TE-V-03.73

VERTICAL INSTALLATION

TRIMOTERM FTV

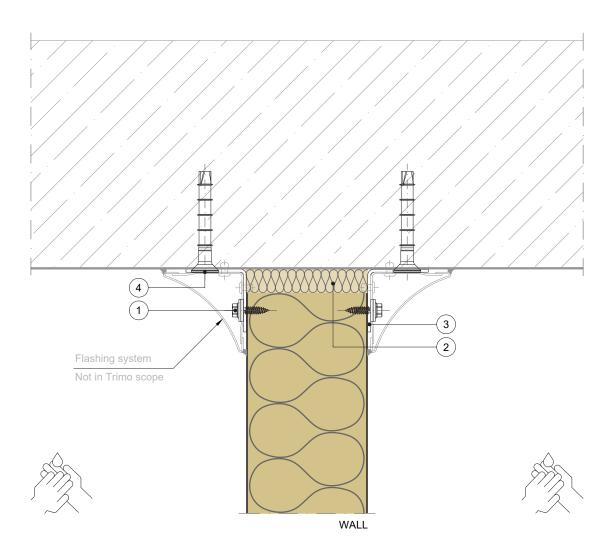
- FUNCTION
- FIRE fire-resistant system
- FOOGIENE food & hygiene system
- BASE backing-wall system

APPLICATION

O Flat Roof

- O External FacadeInternal Wall
- + External Soffit
 + Internal Ceiling
- O Pitched Roof

VERTICAL CUT



SCALE: M 1:2.5	ELEMENTS	POS.
	Fixing screw short	1
	Thermal insulation	2
	Support profile	3
	Metal fixing anchor (depending on material)	4

VERSION: I November 2021 I

PARAPET

DETAIL: **TE-V-04.70**

VERTICAL INSTALLATION

TRIMOTERM FTV

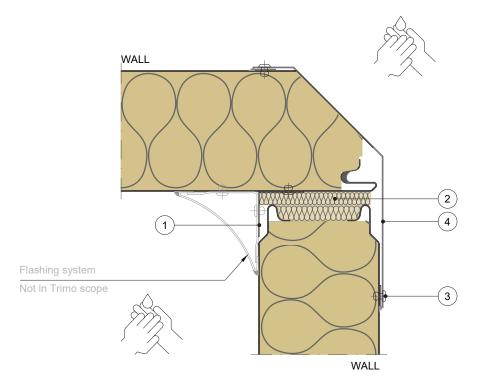
- FUNCTION
- FIRE fire-resistant system
- FOOGIENE food & hygiene system
- BASE backing-wall system

APPLICATION

O Flat Roof

- O External FacadeInternal Wall
- + External Soffit
 + Internal Ceiling
- O Pitched Roof

HORIZONTAL CUT



POS.	ELEMENTS	SCALE: M 1:2.5
1	Flashing support	
2	Thermal insulation	
3	Blind rivet	
4	Flashing	

EXTERNAL CORNER

Trimo Group holds full copyrights on the information and details provided on this media, therefore any unauthorized reproduction and distribution is strictly prohibited.

Â

IN TRIMOTERM

DETAIL: **TE-V-05.70**

VERTICAL INSTALLATION

TRIMOTERM FTV

HORIZONTAL CUT



- FIRE fire-resistant system
- FOOGIENE food & hygiene system
- BASE backing-wall system

APPLICATION

O Flat Roof

- External FacadeInternal Wall
- + Internal Ceiling

+ External Soffit

O Pitched Roof

WALL

POS.	ELEMENTS	SCALE: M 1:2.5
1	Flashing support	
2	Thermal insulation	
3	Blind rivet	

INTERNAL CORNER

DETAIL: TE-V-05.71

VERTICAL INSTALLATION

TRIMOTERM FTV

FUNCTION

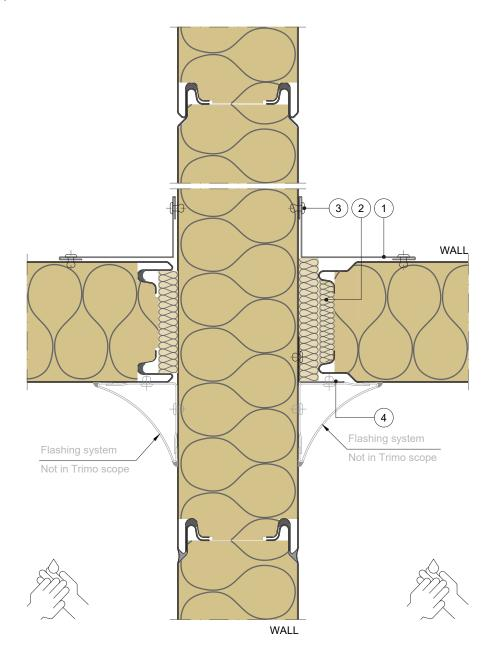
- FIRE fire-resistant system
- FOOGIENE food & hygiene system
- BASE backing-wall system

APPLICATION

O Flat Roof

- O External FacadeInternal Wall
- + External Soffit
 + Internal Ceiling
- O Pitched Roof

HORIZONTAL CUT



POS.	ELEMENTS	SCALE: M 1:2.5
1	Flashing	
2	Thermal insulation	
3	Blind rivet	
4	Flashing support	

INTERNAL CORNER

IN TRIMOTERM

DETAIL: **TE-V-06.70**

VERTICAL INSTALLATION

TRIMOTERM **FTV**

FUNCTION

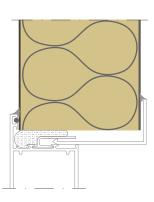
- FIRE fire-resistant system
- FOOGIENE food & hygiene system
- O BASE backing-wall system

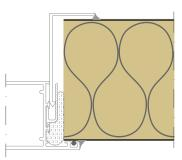
APPLICATION

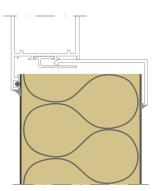
O Flat Roof

- O External Facade Internal Wall
- + External Soffit + Internal Ceiling
- O Pitched Roof

HORIZONTAL CUT







SCALE: M 1:2.5

VERTICAL CUT

IN TRIMOTERM

DETAIL: **TE-V-07.70**

VERTICAL INSTALLATION

TRIMOTERM **FTV**

FUNCTION

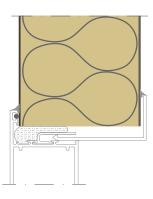
- FIRE fire-resistant system
- FOOGIENE food & hygiene system
- O BASE backing-wall system

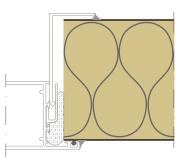
APPLICATION

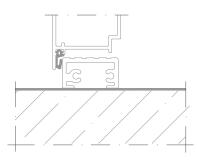
O Flat Roof

- O External Facade Internal Wall
- + External Soffit + Internal Ceiling
- O Pitched Roof

VERTICAL CUT







SCALE: M 1:2.5

HORIZONTAL CUT

DETAIL: TE-V-11.70

VERTICAL INSTALLATION

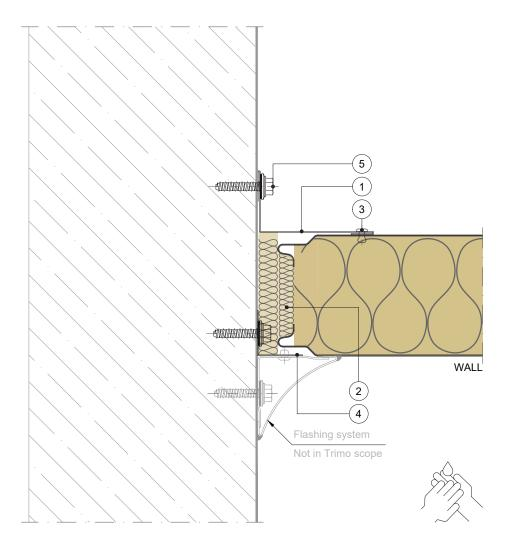
TRIMOTERM FTV

- FUNCTION
- FIRE fire-resistant system
- FOOGIENE food & hygiene system
- BASE backing-wall system
- APPLICATION
- O External FacadeInternal Wall

O Flat Roof

- + External Soffit
 + Internal Ceiling
- O Pitched Roof

HORIZONTAL CUT



POS.	ELEMENTS	SCALE: M 1:2.5
1	Flashing	
2	Thermal insulation	
3	Blind rivet	
4	Flashing support	
5	Metal fixing screw (depending on material)	

OTHER SYSTEM CONNECTION

Trimo Group holds full copyrights on the information and details provided on this media, therefore any unauthorized reproduction and distribution is strictly prohibited.

俞

DETAIL: TE-V-13.70

VERTICAL INSTALLATION

TRIMOTERM FTV

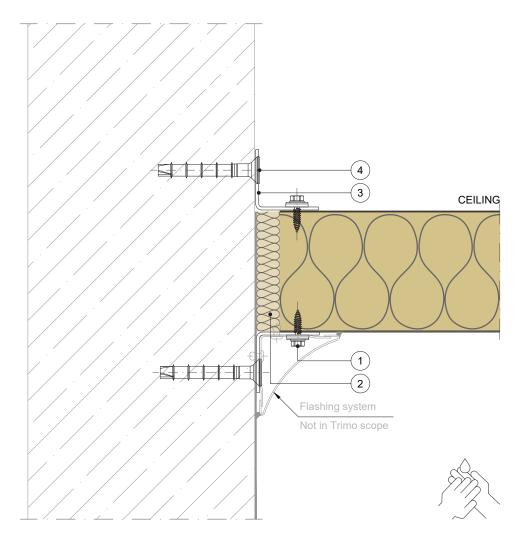
- FUNCTION
- FIRE fire-resistant system
- FOOGIENE food & hygiene system
- BASE backing-wall system

APPLICATION

O Flat Roof


- O External FacadeInternal Wall
- + External Soffit+ Internal Ceiling
- O Pitched Roof

VERTICAL CUT



POS.	ELEMENTS	SCALE: M 1:2.5
1	Fixing screw short	
2	Thermal insulation	
3	Support profile	
4	Metal fixing anchor (depending on material)	

CEILING



TRI MO

TRIMO D.O.O. PRIJATELJEVA CESTA 12 8210 TREBNJE I SLOVENIJA T: +386 (0)7 34 60 200 F: +386 (0)7 34 60 127 E: TRIMO@TRIMO-GROUP.COM W: WWW.TRIMO-GROUP.COM

Trimo Group holds full copyrights on the information and details provided on this media, therefore any unauthorized reproduction and distribution is strictly prohibited. Professional care has been taken to ensure that information/details are accurate, correct, complete and not misleading. However, Trimo (including its subsidiaries) does not accept responsibility or liability for errors or information which is found to be misleading. Information/details are for general purposes only. Use of it is on your own initiative and responsibility for compliance with local laws is yours. Any deviations in details and project solutions are user responsibility. In no event, will Trimo be liable for any loss or damage including without limitation, indirect or consequential loss or damage, or any loss or damage was or damage was profits arising out of or in connection with, the use of this media. All information/details continuous development and information/details contained on this media are current at date of issue. It is user's responsibility to obtain most up-to-date information from Trimo when information/details are used for project.

The last version of the document is available on www.trimo-group.com. Latest version of published document in English language prevails over other translated language documents.

For information about the delivery of panels see Trimo's General conditions. https://trimo-group.com/en/trimo/general-conditions-of-sale